

New York Statewide Residential Appliance Metering Study

June 22, 2015

Table of Contents



- Participating New York Program Administrators
- Overall Objectives
 - Phase 1
 - Phase 2
- Overview of Residential kWh Usage
- Benefits of this study
- Non Intrusive Meter Device
 - Enetics Device
 - Detectable Loads
 - Sample Enetics Load Profile
 - Sample Enetics Monthly Usage Breakdown
- Key Milestones
- Questions

Participating Program Administrators^{HERE WITH YOU. HERE FOR YOU.}

Program Administrators
Central Hudson
Con Edison
National Grid
NYSEG/RG&E
NYSERDA
Orange and Rockland
Other Stakeholders
NY ISO
DPS Staff

*PSEG/LI may be a future participant in Phase 2

Phase 1



The overall objective of the Phase 1 pilot (located in a National Grid and Con Edison territory) is to determine the feasibility, design and cost of a statewide load research study.

High Level Goals:

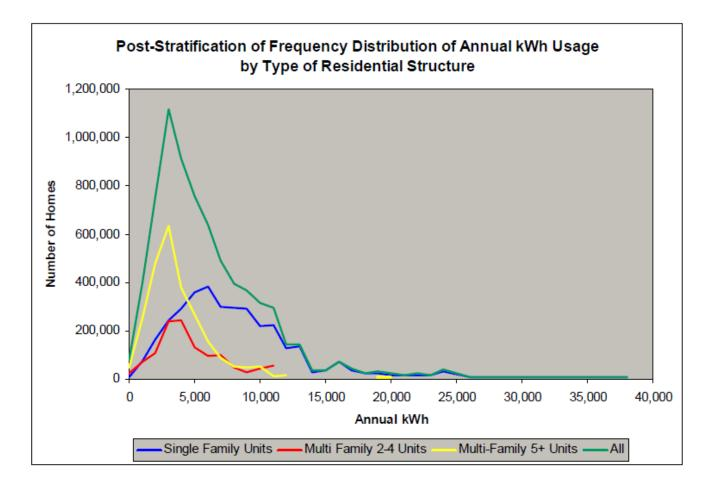
- Test the Enetics NILM device and plug-load device (intrusive) within single family and multi-family households
- Develop the sampling strategy for Phase 1 and the larger Phase 2 study
- Identify, document, manage and mitigate any foreseen and unforeseen issues
- Present Phase 1 findings to the E2 Working Group with recommendations for implementation of Phase 2

Phase 2

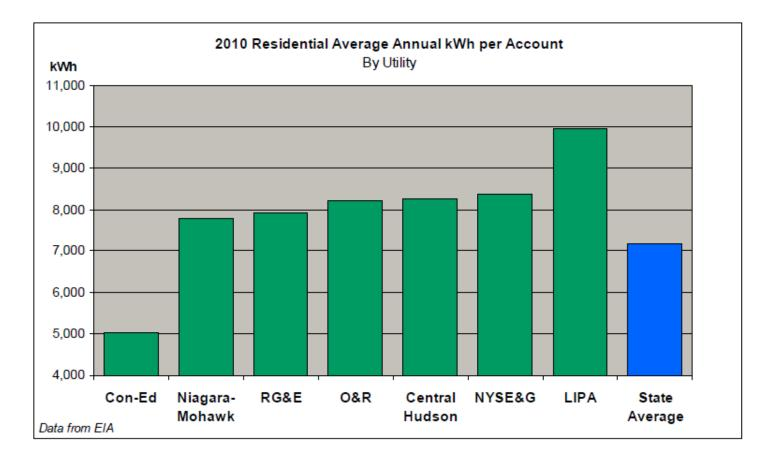


Overall Objectives of Phase 2 (Statewide Study):

- Premise-level and major household appliance usage patterns for residential customers throughout New York State.
- Determine weather-sensitivity of residential appliances, with applications for long-term and real-time load forecasting, system planning and rate design.
- Update residential load profiles for smart grid investment, demand response programs and retail access purposes.
- Provide information for customer service inquires about typical appliance energy usage characteristics.
- Provide support for future planning of energy efficiency programs and potential studies.



Residential Avg Annual kWh per Account



Benefits of the study

- Provide a year-one baseline and two additional years of residential usage patterns for annual and monthly energy consumption, seasonal peak demands, and hourly load profiles. Both premise-level usage and major appliance usage patterns would be available.
- Compare energy efficiency program participant and non-program participant energy usage at the whole-home and appliance level, to obtain impact evaluation data for both annual energy and seasonal peaks, and for future energy efficiency program design and planning.
- Determine the weather-sensitivity of residential appliances, with applications for long-term and real-time load forecasting, system planning and rate design.
- Update residential load profiles for smart grid investment, demand response programs and retail access purposes.
- Provide information for customer service inquires about typical appliance energy usage characteristics.

Source: Benefits of a Residential End-Use Metering Project for New York, New York Independent System Operator, March, 2013

Benefits of this study (cont'd)



- The results of this study will also help future planning for:
 - Demand Response Programs
 - Energy Efficiency Programs
 - Reforming Energy Vision (REV)
 - Clean Energy Fund (CEF)

Non-Intrusive Meter Device Details

- Installed on the outside of the home like an ordinary revenue meter, yet is able to measure individual appliance loads
- Records volts and amps in millisecond time-steps and can aggregate the data at intervals such as 1 minute, five-minute, fifteen-minute and hourly, as well as daily, weekly and monthly
- Individual appliance usage can be detected by pattern recognition algorithms based on instantaneous changes in voltage and current
- The meter can report both watts and vars, so that power quality and transient analyses may also be performed.

nationalgrid

HERE WITH YOU. HERE FOR YOU.

Enetics Device – How it Works

nationalgrid HERE WITH YOU. HERE FOR YOU.

Internet Cloud

SQL

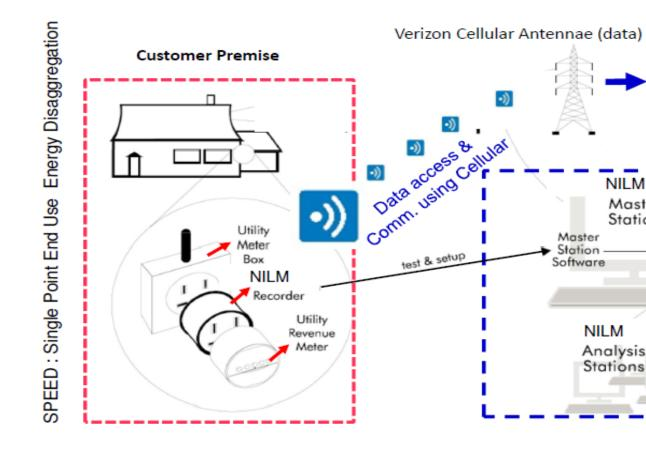
Server

Database

744

NILM Master

Station



Enetics LD – 1100 NILM Recorder





Enetics LD-1100 NILM Recorder

Detectable Loads

national**grid**

- Central A/C
- Window A/C
- Window A/C 240V
- Heat Pump
- Furnace Blower
- Furnace Oil Pump
- Dehumidifier
- Water Heater
- Well Pump
- Well Pump 240V
- Pool Pump
- Water Bed

- Lights
- Clothes Dryer
- Clothes Washer
- Refrigerator
- Freezer
- Dishwasher
- Coffee Maker
- Oven
- Large Burner
- Small Burner
- Microwave

Sample Enetics Meter Load Profile

PSE 2102 (8-01-2001 - 9-01-2001)

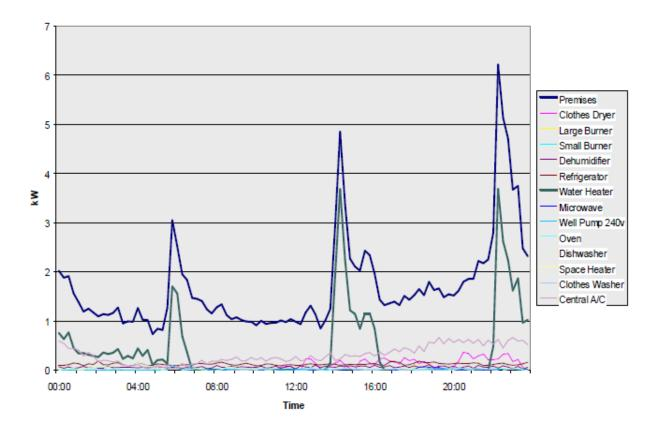


Figure 2 – Typical Load Profile From an Enetics Meter

nationalgrid

HERE WITH YOU. HERE FOR YOU.

HERE WITH YOU. HERE FOR YOU.

Sample Enetics– Monthly Usage Breakdown

PSE 2102 (8-01-2001 - 9-01-2001)

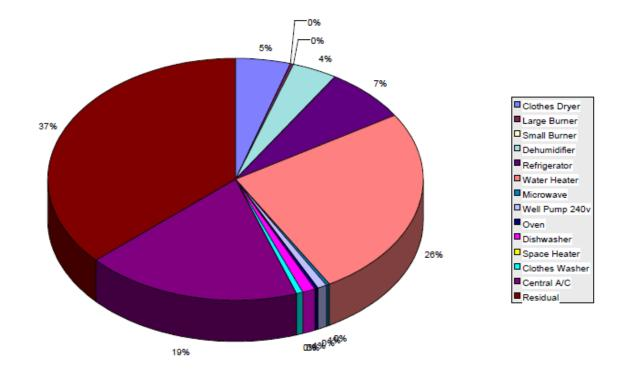


Figure 1 – Monthly Percent Usage for Specific Appliances

Key Milestones

These dates are estimates and may change through out the project.

- Contract Awarded to DNV GL in February 2015
- Phase 1 Final Results ~ March 2016
- Phase 2 Begins ~ June 2016
- Phase 2 Final Results ~ December 2017/January 2018

Questions?



